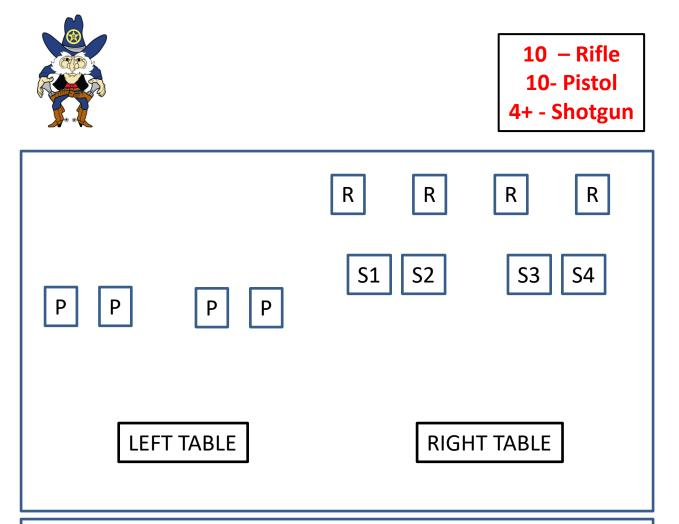


ATB engage targets as follows:

Pistol: From the corral, engage as follows: P2, P2, P4, P4, P4, P3, P3, P1, P1, P1

Rifle: From the right table, engage as follows: R2, R2, R4, R4, R4, R3, R3, R1, R1, R1

Shotgun: From the right table, engage shotgun targets as follows: S2, S4, S3, S1 (Engage any remaining targets until down at the end)



PROCEDURE

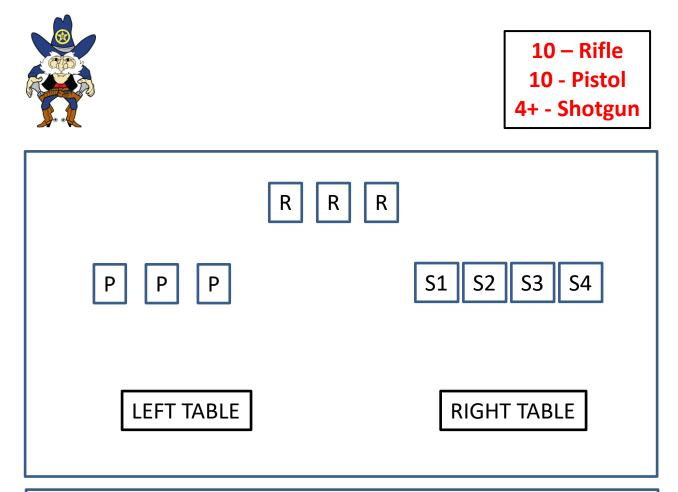
Pistols loaded five rounds each and holstered. Rifle, ten rounds, hammer down on MT chamber and shotgun open and MT. Shotgun and Rifle staged on right table. Starting position, behind the right table, with hands at sides.

Shooting Sequence: R - S - P

ATB engage targets as follows:

Pistol/Rifle: Engage targets in a regressive sweep, starting from either end. Make rifle safe. (1, 2, 3, 4, 1, 2, 3, 1, 2, 1)

Shotgun: Engage knockdown targets until down. Make shotgun safe.



PROCEDURE

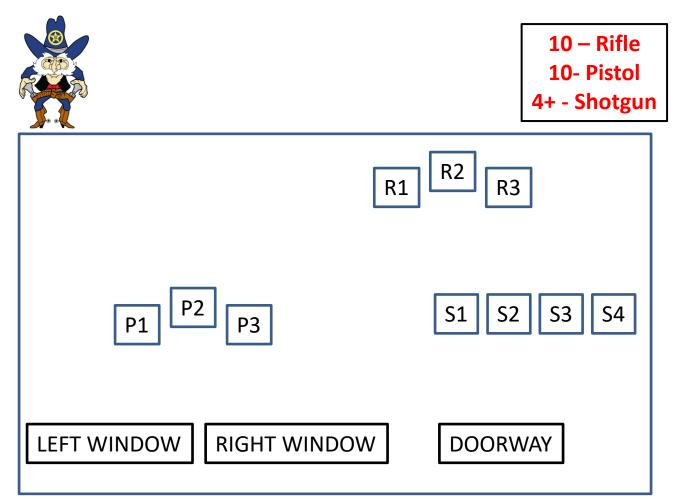
Pistols loaded five rounds each and holstered. Rifle, ten rounds, hammer down on MT chamber and shotgun open and MT. Rifle and Shotgun staged on right table. Starting position behind left table, with hands at your sides.

Shooting Sequence: P - R - S

Pistol – From behind the left table, Engage the targets in a 2 - 1 - 2 sweep from either direction. Repeat. Yes you can.

Rifle – From behind the right table. Engage the targets in a 2 - 1 - 2 sweep from either direction. Repeat. Yes you can. Make rifle safe.

Shotgun – From behind the right table. Engage knockdowns until down, any order. Make safe.



PROCEDURE

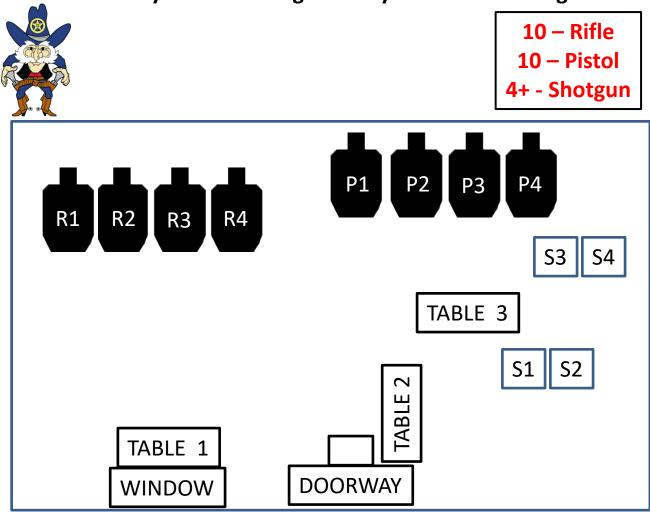
Pistols loaded five rounds each and holstered. Rifle, ten rounds, hammer down on MT chamber and shotgun open and MT. Rifle and shotgun staged on right table in doorway. Starting position at the right window or doorway with hands at your sides.

Shooting Sequence: ? - ? - ?

Rifle: From the doorway, engage the outside target 3 times, the center target 2 times, the other outside target 3 times and then the center target 2 times.

Shotgun: Engage targets until down. Make shotgun safe.

Pistol: From the right window, engage the outside target 3 times, the center target 2 times, the other outside target 3 times and then the center target 2 times.



PROCEDURE

Pistols loaded five rounds each and holstered. Rifle, ten rounds, hammer down on MT chamber staged on table 1. Shotgun open and MT staged on table 2. Starting position at the window with hands at sides.

Shooting Sequence: R – S – P – S

From table 1, with the rifle engage each inside target two times, then each outside target two times, then each inside target one time. Make rifle safe on table 1

From table 2, engage the two front shotgun targets until down. Make shotgun safe on table three.

From table 3, with your pistols engage the pistol targets same as rifle.

From table 3, engage the final two shotgun targets until down.